

Production Rigid

Production-grade additive manufacturing material with game-changing thermoplastic-like mechanical properties and long-term environmental stability

Figure 4

VERSATILE RIGID HEAT-RESISTANT MATERIAL COMBINES SPEED, STRENGTH, EXCELLENT MECHANICAL PROPERTIES FOR TOOL-LESS, DIRECT PRODUCTION OF PLASTIC PARTS

Figure 4[®] PRO-BLK 10 delivers on the promise of additive manufacturing with true direct digital production of plastic parts. Go from CAD to manufacturing line in one day with tool-less, same day part production. With a fast print speed and simplified post-processing that includes a single curing cycle and single solvent cleaning, this material delivers exceptional throughput. It is a high precision resin producing parts with a smooth surface finish and sidewall quality, and has excellent mechanical properties and long-term environmental stability that brings a new level of assurance to 3D production.

HANDLING AND POST-PROCESSING GUIDELINES

Proper mixing, cleaning, drying and curing is required for this material. Post-processing information can be found at the end of this document.

Note: all properties are based on using the documented post-processing method. Any deviation from this method could yield a different result.

More details can be found in the Figure 4 User Guide available at <u>http://infocenter.3dsystems.com</u>

Figure 4 Standalone:

http://infocenter.3dsystems.com/figure4standalone/node/1546

Figure 4 Modular: http://infocenter.3dsystems.com/figure4modular/node/1741

Note: Not all products and materials are available in all countries — please consult your local sales representative for availability.

APPLICATIONS

- Tool-less, same day production
- Direct production of small black plastic parts; examples include: motor housings, connectors, snap-fits, automotive interior and other general-use parts
- Digital production to replace injection molding or soft tooling processes

BENEFITS

- Improved environmental stability of mechanical and performance properties over time
- Fast throughput for part-in-hand with no secondary thermal cure required
- Simple, single solvent cleaning
- Excellent surface quality and repeatability
- Accurate, low distortion material for fast first article print success

FEATURES

- Fast print speed up to 62 mm/hr at 50 micron layer thickness
- 70 °C heat deflection temperature, 12% elongation at break
- Durability and strength
- UL94 HB flammability
- Biocompatible capable per ISO10993-5
 and ISO10993-10
- Exhibits thermoplastic behavior in necking at tensile break point



🙏 3D SYSTEMS

MATERIAL PROPERTIES

The full suite of mechanical properties are given per ASTM and ISO standards where applicable. In addition, properties such as flammability, dielectric properties, and 24 hour water absorption. This allows for better understanding of the material capability to aid in design decisions for the material. All parts are conditioned per ASTM recommended standards for a minimum of 40 hours at 23 °C, 50% RH.

Solid material properties reported were printed along the vertical axis (ZY-orientation). Figure 4 material properties are relatively uniform across print orientations, as detailed in the following section on Isotropic Properties. Because of this, parts do not need to be oriented in a particular direction to exhibit these properties.

		LIQUID MATE	RIAL			
MEASUREMENT	CONDITION/METHOD		METRIC		ENGLISH	
Viscosity	Brookfield Viscometer @ 25 °C (77 °F)		293 cps		709 lb/ft-hr	
Color				Blac	:k	
Liquid Density	Kruss K11 Force Tensiometer @ 25 °C (77 °F)		1.07 g/cm ³		0.039 lb/in ³	
Default Print Layer Thickness (Standard Mode)			0.05 mm		0.002 in	
Speed - Standard Mode			62 m	m/hr	2.4 ir	ı/hr
Speed - Draft Mode			81 m	m/hr	3.2 ir	ı/hr
Package Volume		1 kg bottle - Figure 4 Standalone 2.5 kg cartridge - Figure 4 Modular 9 kg container - Figure 4 Production				
		SOLID MATER	IAL			
METRIC	ASTM METHOD	METRIC	ENGLISH	ISO METHOD	METRIC	ENGLISH
	PHYSICAL				PHYSICAL	
Solid Density	ASTM D792	1.16 g/cm ³	0.042 lb/in ³	ISO 1183	1.16 g/cm ³	0.042 lb/in ³
24 Hour Water Absorption	ASTM D570	1.16%	1.16%	ISO 62	1.16%	1.16%
	MECHANICAL				MECHANICAL	
Tensile Strength Ultimate	ASTM D638 *	63 MPa	9140 psi	ISO 527 -1/2	58 MPa	8348 psi
Tensile Strength at Yield	ASTM D638	63 MPa	9140 psi	ISO 527 -1/2	58 MPa	8348 psi
Tensile Modulus	ASTM D638	2320 MPa	336 ksi	ISO 527 -1/2	2275 MPa	330 ksi
Elongation at Break	ASTM D638	12%	12%	ISO 527 -1/2	15 %	15 %
Elongation at Yield	ASTM D638	4.7%	4.7%	ISO 527 -1/2	4.3 %	4.3 %
Flex Strength	ASTM D790	92 MPa	13340 psi	ISO 178	89 MPa	12940 psi
Flex Modulus	ASTM D790	2290 MPa	332 ksi	ISO 178	2783 MPa	404 ksi
Izod Notched Impact	ASTM D256	24 J/m	0.5 ft-lb/in	ISO 180-A	2 J/m ²	0.0009 ft-lb/in ²
Izod Unnotched Impact	ASTM D4812	614 J/m	11.5 ft-lb/in	ISO 180-U		
Shore Hardness	ASTM D2240	79D	79D	ISO 7619	79D	79D
	THERMAL				THERMAL	
Tg (DMA, E'')	ASTM E1640 (E"at 1C/min)	62 °C	144 °F	ISO 6721-1/11 (E"at 1C/min)	62 °C	144 °F
HDT @ 0.455 MPa/66 PSI	ASTM D648	70 °C	158 °F	ISO 75- 1/2 B	67 °C	153 °F
HDT @ 1.82 MPa/264 PSI	ASTM D648	56 °C	133 °F	ISO 75-1/2 A	55 °C	132 °F
CTE below Tg	ASTM E831	71 ppm/°C	39 ppm/°F	ISO 11359-2	71 ppm/°C	39 ppm/°F
CTE above Tg	ASTM E831	188 ppm/°C	104 ppm/°F	ISO 11359-2	188 ppm/°C	104 ppm/°F
UL Flammability	UL94	HB	HB			
	ELECTRICAL				ELECTRICAL	
Dielectric Strength (V/mil) @ 3.0 mm thickness	ASTM D149	19.3				
Dielectric Constant @ 1 MHz	ASTM D150	3.17				
Dissipation Factor @ 1 MHz	ASTM D150	0.012				
Volume Resistivity (ohm-cm)	ASTM D257	2.6x10 ¹⁵				

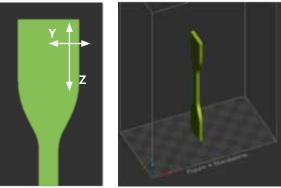
3D SYSTEMS

ISOTROPIC PROPERTIES

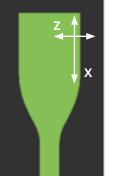
Figure 4 technology prints parts that are isotropic in mechanical properties meaning the parts printed along either the XYZ axis will give similar results.


Parts do not need to be oriented to get the highest mechanical properties, further improving the degree of freedom for part orientation for mechanical properties.

SOLID MATERIAL											
METRIC	METHOD	METRIC									
MECHANICAL											
		ZY	xz	XY	Z45						
Tensile Strength Ultimate	ASTM D638	63 MPa	56 MPa	60 MPa	57 MPa						
Tensile Strength at Yield	ASTM D639	63 MPa	56 MPa	60 MPa	57 MPa						
Tensile Modulus	ASTM D640	2320 MPa	2315 MPa	2330 MPa	2300 MPa						
Elongation at Break	ASTM D641	12%	12%	13%	11%						
Elongation at Yield	ASTM D642	4.7%	4.7%	4.7%	4.4%						
Flex Strength	ASTM D790	92 MPa	91 MPa	90 MPa	85 MPa						
Flex Modulus	ASTM D790	2320 MPa	2280 MPa	2742 MPa	2339 MPa						
Izod Notched Impact	ASTM D256	24 J/m	22 J/m	23 J/m	23 J/m						
Shore Hardness	ASTM D2240	79D	80D	79D	80D						

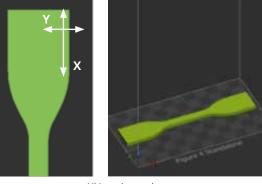


YZ - orientation






XZ - orientation



XY - orientation

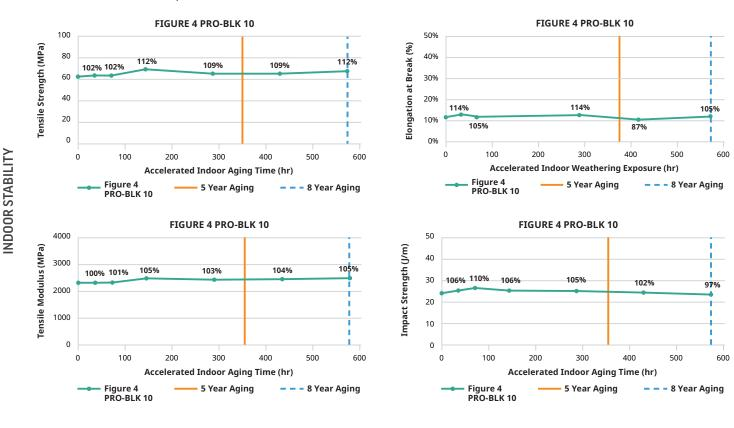


Z45-Degree - orientation

🧶 3D SYSTEMS

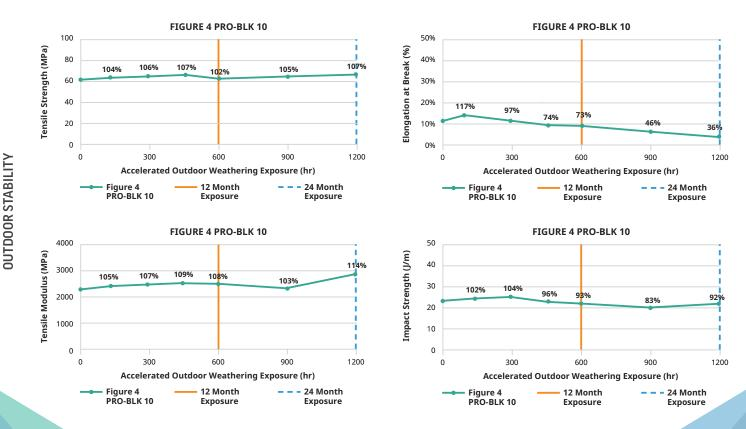
LONG TERM ENVIRONMENTAL STABILITY

Figure 4 PRO-BLK 10 is engineered to give long term environmental UV and humidity stability. This means the material is tested for the ability to retain a high percent of the initial mechanical properties over a given period of time. This provides real design conditions to consider for the application or part. **Actual data value is on Y-axis, and data points are % of initial value.**



INDOOR STABILITY: Tested per ASTM D4329 standard method.

OUTDOOR STABILITY: Tested per ASTM G154 standard method.



AUTOMOTIVE FLUID COMPATIBILITY

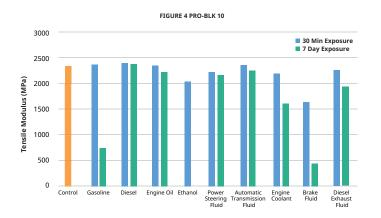
The compatibility of a material with hydrocarbons and cleaning chemicals is critical to part application. Figure 4 PRO-BLK 10 parts were tested for sealed and surface contact compatibility per USCAR2 test conditions. The fluids below were tested in two different ways per the specs.

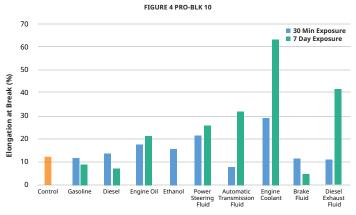
- Immerse for 7-days, then take mechanical property data for comparison.
- Immerse for 30-minutes, remove, and take mechanical property data for comparison in 7-days

Data reflects the measured value of properties over that period of time.

AUTOMOTIVE FLUIDS								
AUTOMOTIVE FLUIDS								
SPECIFICATION	TEST TEMP °C							
50 1817, liquid C	23 ± 5							
05 ISO 1817, Oil No. 3 + 10% p-xylene*	23 ± 5							
50 1817, Oil No. 2	50 ± 3							
5% Ethanol + 15% ISO 1817 liquid C*	23 ± 5							
SO 1917, Oil No. 3	50 ± 3							
Dexron VI (North American specific material)	50 ± 3							
0% ethylene glycol + 50% distilled water*	50 ± 3							
AE RM66xx (Use latest available fluid for xx)	50 ± 3							
PI certified per ISO 22241	23 ± 5							
	SO 1817, liquid C 05 ISO 1817, Oil No. 3 + 10% p-xylene* SO 1817, Oil No. 2 5% Ethanol + 15% ISO 1817 liquid C* SO 1917, Oil No. 3 exron VI (North American specific material) 0% ethylene glycol + 50% distilled water* AE RM66xx (Use latest available fluid for xx)							

*Solutions are determined as percent by volume





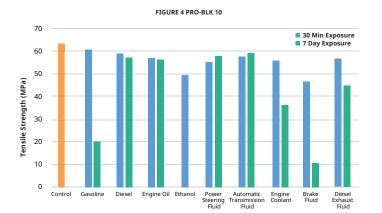
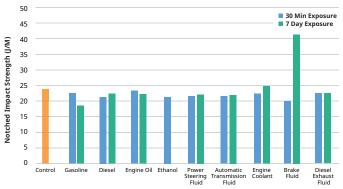


FIGURE 4 PRO-BLK 10



🐌 3D SYSTEMS

3D SYSTEMS

CHEMICAL COMPATIBILITY

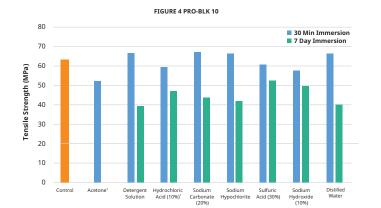
The compatibility of a material with cleaning chemicals is critical to part application. Figure 4 PRO-BLK 10 parts were tested for sealed and surface contact compatibility per ASTM D543 test conditions. The fluids below were tested in two different ways per the specs.

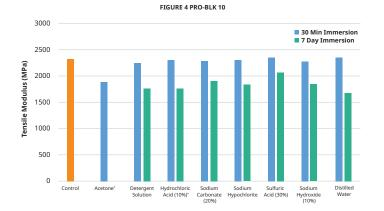
- Immerse for 7-days, then take mechanical property data for comparison.
- Immerse for 30-minutes, remove, and take mechanical property . data for comparison in 7-days

Data reflects the measured value of properties over that period of time.

*Denotes materials did not go thru 7-day soak conditioning.







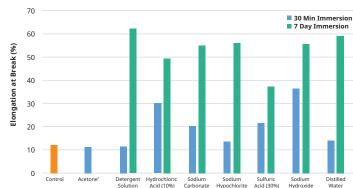
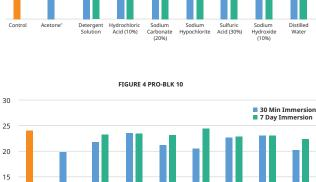
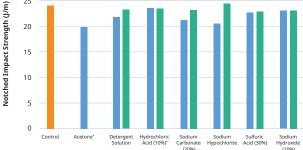


FIGURE 4 PRO-BLK 10





Distilled



🗶 3D SYSTEMS

BIOCOMPATIBILITY STATEMENT

Figure 4[®] PRO-BLK 10 test coupons printed and processed according to the post processing instructions below were provided to an external biological testing laboratory for evaluation in accordance with *ISO 10993-5, Biological evaluation of medical devices - Part 5: Tests for in vitro cytotoxicity, and ISO 10993-10, Biological evaluation of medical devices - Part 10: Tests for irritation and skin sensitization (GPMT).* The test results indicate that Figure 4[®] PRO-BLK 10 has passed the requirements for biocompatibility according to the above tests.

It is the responsibility of each customer to determine that its use of Figure 4[®] PRO-BLK 10 material is safe, lawful and technically suitable to the customer's intended applications. Customers should conduct their own testing to ensure that this is the case. Because of possible changes in the law and in regulations, as well as possible changes in these materials, 3D Systems cannot guarantee that the status of these materials will remain unchanged or that it will qualify as biocompatible in any particular use. Therefore, 3D Systems recommends that customers continuing to use these materials verify their status on a periodic basis.

🗶 3D SYSTEMS

POST-PROCESSING INSTRUCTIONS REQUIRED TO PASS ISO 10993-5 AND ISO 10993-10

MIXING INSTRUCTIONS

This material has a pigment that settles very slowly over time before printing. For best results mix material in the bottle:

1 kg bottle for Figure 4 Standalone

- Roll bottle for 1 hour on 3D Systems LC-3D Mixer for first use
- Roll for 10 minutes before subsequent uses

2.5 kg cartridge for Figure 4 Modular

Vigorously shake the bottle for 2 minutes before installing cartridge

Use the Resin Mixer to stir material in the tray for 30 seconds between print jobs.

MANUAL CLEANING INSTRUCTIONS

- Manual cleaning with 2 containers of IPA (wash and rinse)
- Clean in 'wash' IPA for 5 minutes while agitating part
- Rinse in 'clean' IPA for 5 minutes while agitating part
 - DO NOT EXCEED more than 10 minutes total exposure to IPA to preserve mechanical properties
- Manual agitation and/or a soft brush can be used to aid cleaning
- Refresh IPA when cleaning becomes ineffective

DRYING INSTRUCTIONS

Ambient air dry > 1 hour before post cure

UV CURE TIME

• 3D Systems LC-3DPrint Box UV Post-Curing Unit or Figure 4 UV Cure Unit 350 : 90 minutes

More details can be found in the Figure 4 User Guide available at <u>http://infocenter.3dsystems.com</u>

Figure 4 Standalone: http://infocenter.3dsystems.com/figure4standalone/node/1546

Figure 4 Modular: http://infocenter.3dsystems.com/figure4modular/node/1741



www.3dsystems.com

3DS-40113B 03-20

Warranty/Disclaimer: The performance characteristics of these products may differ according to variations in printing and post processing conditions, test equipment, product application, operating conditions, or with end use. 3D Systems makes no warranties of any type, express or implied, including, but not limited to, the warranties of merchantability or fitness for a particular use.

© 2020 by 3D Systems, Inc. All rights reserved. Specifications subject to change without notice. 3D Systems, the 3D Systems logo and Figure 4 are registered trademarks of 3D Systems, Inc.

🐌 3D SYSTEMS